
The Quest for Perfection in the Marble Quarries of Carrara



For centuries, the marble quarries of Carrara, Italy, have been the source of some of the most beautiful and famous works of art in the world.

Michelangelo, Bernini, and Canova are just a few of the artists who have used Carrara marble to create their masterpieces. But what is it about Carrara marble that makes it so special? And how do the quarriers who extract it from the mountains achieve such perfection?



Michelangelo's Mountain: The Quest For Perfection in the Marble Quarries of Carrara by Eric Scigliano

★★★★★ 5 out of 5

Language : English

File size : 3492 KB

Text-to-Speech : Enabled

Screen Reader : Supported

Enhanced typesetting : Enabled

Print length : 368 pages



The History of the Carrara Marble Quarries

The Carrara marble quarries have been in operation for over 2,000 years. The first quarries were opened by the ancient Romans, who used the marble to build their temples and palaces. In the Middle Ages, the quarries were abandoned, but they were reopened in the 15th century by the Medici family. The Medici were great patrons of the arts, and they used Carrara marble to build some of the most important buildings in Florence, including the Uffizi Gallery and the Palazzo Pitti.

In the 19th century, the Carrara marble quarries became a major source of marble for artists all over the world. Michelangelo used Carrara marble to create his famous sculptures of David and Moses, and Bernini used it to create his stunning fountains in Rome. Today, Carrara marble is still used by artists around the world to create beautiful works of art.

The Techniques of Marble Quarrying

The process of extracting marble from the mountains is a complex and dangerous one. The quarriers first use explosives to break the marble into

large blocks. The blocks are then cut into smaller pieces using a variety of tools, including saws, drills, and hammers. The quarriers must be very careful not to damage the marble, as even a small flaw can ruin the block.

Once the blocks have been cut, they are transported to the surface of the mountain using a variety of methods, including trucks, trains, and cranes. The blocks are then loaded onto ships and transported to all corners of the world.

The Challenges of Marble Quarrying


The quarriers who work in the Carrara marble quarries face a number of challenges. The work is physically demanding and dangerous. The quarriers must work in all weather conditions, and they are often exposed to dust and chemicals. The quarriers also face the challenge of environmental protection. The quarrying process can damage the environment, and the quarriers must take steps to minimize their impact.

The Famous Works of Art Created Using Carrara Marble

Carrara marble has been used to create some of the most famous works of art in the world. Some of the most notable examples include:

- Michelangelo's David
- Bernini's Trevi Fountain
- Canova's Venus de' Medici
- The Uffizi Gallery in Florence
- The Palazzo Pitti in Florence

These are just a few of the many famous works of art that have been created using Carrara marble. The beauty and versatility of this material have made it a favorite of artists for centuries, and it is sure to continue to be used to create beautiful works of art for many years to come.




Michelangelo's Mountain: The Quest For Perfection in the Marble Quarries of Carrara by Eric Scigliano



Language : English File size : 3492 KB Text-to-Speech : Enabled Screen Reader : Supported Enhanced typesetting: Enabled Print length : 368 pages





Senator Leahy: A Life in Scenes

Senator Patrick Leahy's memoir, A Life in Scenes, is a deeply personal and moving account of his life and career. The book is full of vivid...



Magda: A Mother's Love, A Daughter's Redemption - A Journey of Triumph Over Tragedy

Immerse Yourself in the Captivating True Story of Magda Trocmé In the tranquil hills of Le Chambon-sur-Lignon, France, during the darkest hours of World War II, Magda...